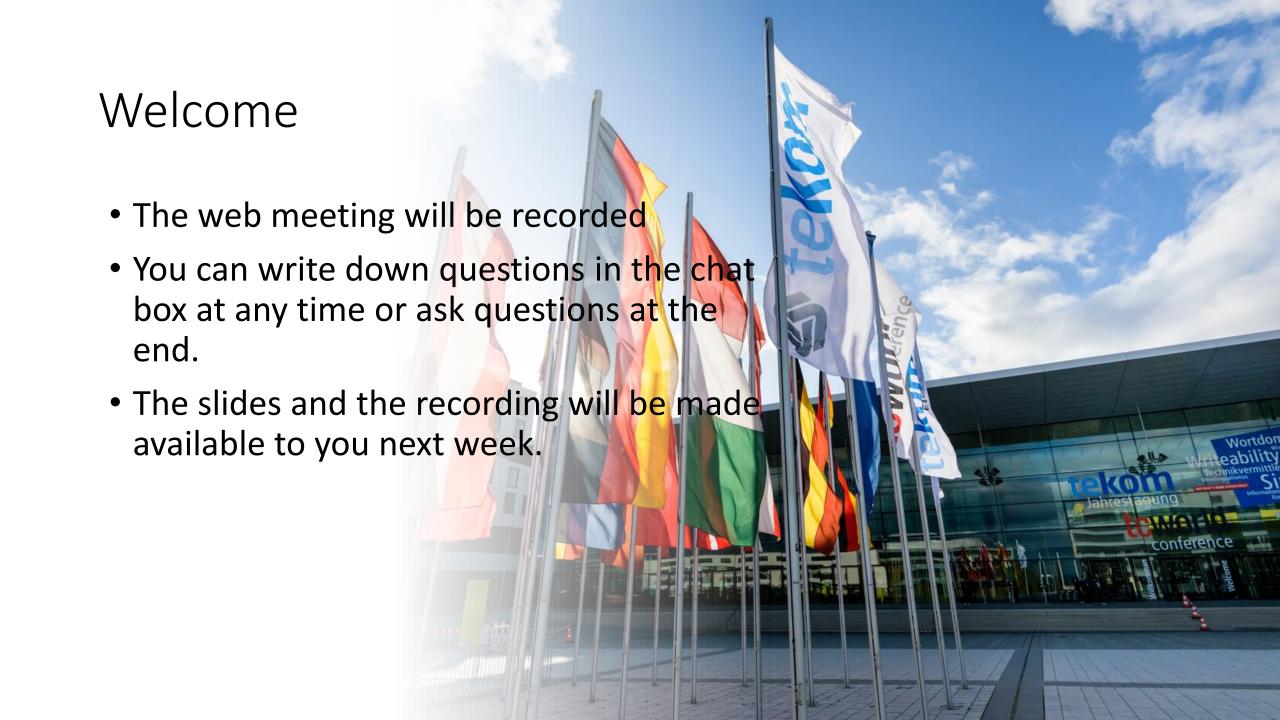


# Speakers' Briefing

October 27, 2023

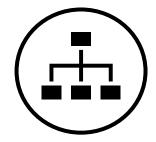




# Agenda



**Key Facts** 



Organizational Details



Equipment and Technology



Questions



### **Key Facts**

• **Date:** November 14 – 16, 2023

• Venue: ICS Stuttgart

Concept: on-site event with online elements

- All presentations and tutorials will be recorded.
- In Plenum 1, Plenum 2 and C4.2/3 will be broadcast online via G2W.
- Workshops and Meetups will not be broadcast and recorded.
- Speakers and moderators are required to be on-site.



### Key Facts

conference	attendees + fair visitors:	Ca. 4000
COMMENT	atteriaces i fair visitors.	Ca. 4000

Exhibitors: 112

Presentations, tutorials + partner presentations: 200

Workshops: 40

Meetups: 10

Repair-Cafés: 15



#### Venue

#### **CONFERENCE ADDRESS**

International Congress Center Stuttgart (ICS)
Messepiazza 1
70629 Stuttgart
GERMANY

#### **ARRIVAL**

- **S2** Stuttgart Main Station Stuttgart Airport/ Messe
- **U6** Stuttgart Main Station Stuttgart Airport / Messe

https://tcworldconference.tekom.de/arrival-and-accomodation/how-to-get-there



#### Bus Shuttle

- HOTEL ICS
  - Hotel Schwanen Stuttgart-Airport/Messe
  - A2 Hotels Denkendorf Airport Messe
  - AMH Airport Messe Hotel

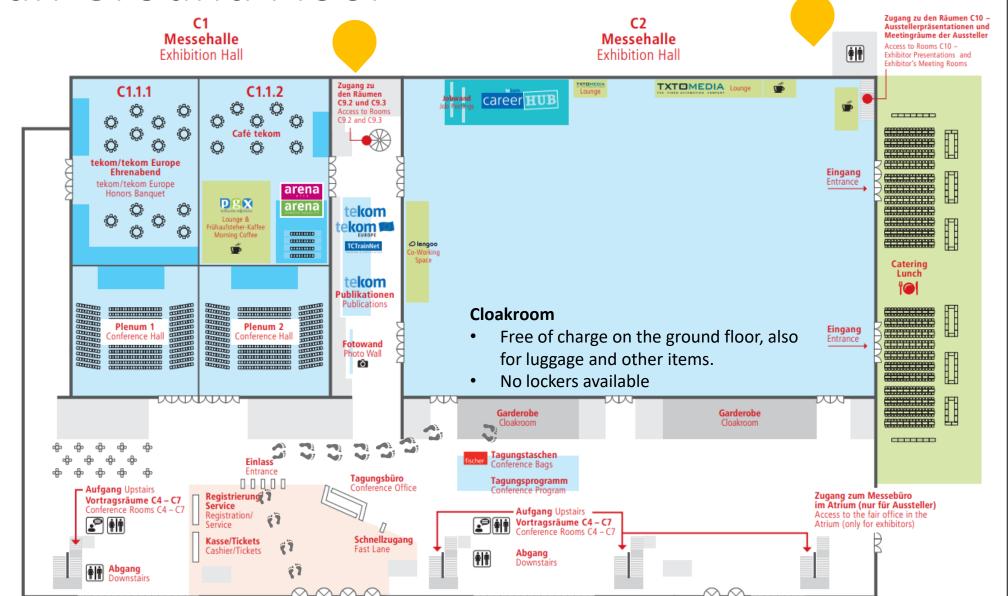


Please look out for dark blue buses with the Logo "Binder".

https://tcworldconference.tekom.de/arrival-and-accomodation/shuttle-service



#### Floor Plan Ground Floor



Floor plan Upper Floor

C9.3

C6.2

C 6.1

ήή

C7.2

C 7.1

Referenten-

Lounge

C9.2

Zugang zu den Räumen C 9.2 und C 9.3 Access to the

ŧΙŧ

C5.1

C5.2/3

Rooms C 9.2

and C 9.3

#### tcworld conference **#|** C10.4 C10.3 C10.2 C10.1 C 10.6 C 10.7 10.8 10.9 10.10 Åusstellerpräsentationen & Meetingräume **Exhibitor Presentations** & Meeting Rooms Zugang zu den — Ausstellerpräsenationen und Meetingräumen über die Treppe in Halle C2 Access to the Exhibitor Presentations and Meeting Rooms upstairs in Hall C2 ŧΙŧ ŧΙŧ K1+K2 C4.2/3 C4.1 VIP-Lounge

#### **Speakers Lounge Room C7.3**

- For preparation
- Snacks and drinks to take with you



# Working Hours Conference Office

• Tue: 7:30 am – 7:00 pm

• Wed: 7:30 am – 6:00 pm

• Thu: 7:30 am – 4:00 pm

• Close to the main entrance in the main foyer

 Contact point for all questions concerning the conference

We will be glad to help you!



### Entrance and registration

- Enter your registration code in 'my conference tool'
- Download your e-ticket in 'my conference tool'
- Show your e-ticket at the entrance
- Fast Lane



#### **E-TICKET**

tekom-Jahrestagung 2023

Stuttgart, 14. - 16. November 2023

Yuting Tang

tcworld GmbH



Pre-event registration: Monday, Nov 13, 5 – 8 PM



- Celebrate with us!
- Tues, Nov 14 6 11 pm
- Stand parties in Hall C2
- Lounge-Abend in Hall C1.1.2

- Wed, Nov 15
- 4 4:30 pm: 10 Years tekom Europe in Room C4.2/3
- 6 11 pm: tekom Allstar Band in Hall C1.1.2



Presentation rooms: Presentations are recorded

- Beamer HDMI-, VGA-, DisplayPort und DVI please bring a 60 fps adapter for your MacBook
- Hand microphones, headsets or gooseneck microphones
- Internet LAN connection; Free Wifi
- Screens
- Lectern / speaker's table Connections to the beamer are available here
- Technician and room supervisor Present in the room for support. Phone numbers are available in each room



#### Recording:

- We are recording your presentation
- Presentations and tutorials are recorded with OBS
- Your laptop is connected to the technician's laptop. The technician records your slides.

Online Broadcast (Plenum 1, Plenum 2 and C4.2/3)

Camera Give your presentation as usual.

Moderation Introductions, Q&A

Stage color dark anthracite

- Due to the broadcast please avoid:
  - Clothing with wrinkles and shiny fabrics.
  - Clothes with moiré effect: fine plaid/lined/melanged





Workshops und Meetups (C4.1, C9.2, C9.3, K1 + K2 and VIP-Lounge)

- No Recording
- Projector, flip charts, pin boards, headsets, moderation boxes
- Pens and notepads for participants
- Seating:
- C4.1, C9.2 and C9.3
  - K1 + K2
  - VIP Lounge

group tables

parliamentary

freely configurable



# Please bring

- Your e-ticket
- Your own laptop with HDMI connection
- For MacBooks please bring a 60 fps adapter
- Presentation additionally on external storage medium
- Handouts if necessary (unfortunately we cannot provide copies for you)
- Presentation format: 16:9, resolution 1920x1080



# Format and Duration

#### **FORMATS**

Lecture	Partner presentation	Showcase*	Tutorial	Workshop	Meetups*	
to convey information	to convey information	to convey information	to learn	to learn	Serves the exchange and networking between the participants in small groups	
Lecture with following discussions	Presentation of a case study (manufacturer and service provider) Starting point is the situation at the manufacturer	Short presentations with oncrete applications and practical examples	Practical presentation of an application or method	Interactive group work with the attendees; strong practical relevance	Moderated discussion between the participants	
no product presentation, no advertisement						
Duration: 45 minutes, including 15 minutes questions and discussion	Duration: 45 minutes, including 15 minutes questions and discussion	Duration: 20 minutes, including 10 minutes questions and discussion	Duration: 105 minutes, including questions and discussion	Duration: 105 minutes, including questions and discussion	Duration: 90 minutes	
without confirmation of participation			with confirmation of participation	without confirmation of participation	without confirmation of participation	



### Time management

- Please be in your presentation room at least 15 minutes before the start of the session.
- Please check your time management.
- For a 45-minute presentation, you should plan at least 10 minutes for questions and answers.
- Room attendants are instructed to interrupt the Speaker if time is overrun.



### Feedback

- Download your QR code in the conference tool and include the QR code on the first and last page of your presentation.
- Remind the participants to use the electronic feedback system!
- In 'my conference tool' you can retrieve the evaluated ratings of the participants approx. 2 weeks after the conference.

#### Accepted by Advisory Board





### Important information

- Make the participants aware of the Survey.
- Please do not use the note-taking function of PowerPoint.
- Please be in the room at least 15 minutes before the start so that you can check the function of all devices.



#### Timeline

#### Now

- ✓ Program is final. Please check your timeslot.
- ✓ Please book a ticket with your registration code.

#### Until Nov 9

- ✓ Download your QR code in the conference tool and add in your presentation.
- ✓ Upload your slides in PDF format in the conference tool.

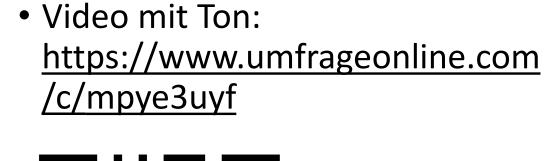
#### • Nov 13 – 16

- ✓ Nov 13, 5 8 pm.: Pre-event registration
- ✓ Nov 14-16: Clear the stage for you



### Surveys

MacBook:
 https://www.umfrageonline.com/c/cwisr7w7









# See you soon in Stuttgart!

